




EFFECT OF CHEMICAL ADDITIVES ON THE SYNTHESIS OF ETHANOL. TECHNICAL PROGRESS REPORT NO. 14, DECEMBER 16, 1990-MARCH 15, 1991

AKRON UNIV., OH. DEPT. OF CHEMICAL ENGINEERING


MAY 1991



National Technical Information Service

One Source. One Search. One Solution.





Providing Permanent, Easy Access to U.S. Government Information

National Technical Information Service is the nation's largest repository and disseminator of governmentinitiated scientific, technical, engineering, and related business information. The NTIS collection includes almost 3,000,000 information products in a variety of formats: electronic download, online access, CD-ROM, magnetic tape, diskette, multimedia, microfiche and paper.





Search the NTIS Database from 1990 forward

NTIS has upgraded its bibliographic database system and has made all entries since 1990 searchable on **www.ntis.gov.** You now have access to information on more than 600,000 government research information products from this web site.

Link to Full Text Documents at Government Web Sites

Because many Government agencies have their most recent reports available on their own web site, we have added links directly to these reports. When available, you will see a link on the right side of the bibliographic screen.

Download Publications (1997 - Present)

NTIS can now provides the full text of reports as downloadable PDF files. This means that when an agency stops maintaining a report on the web, NTIS will offer a downloadable version. There is a nominal fee for each download for most publications.

For more information visit our website:

www.ntis.gov



U.S. DEPARTMENT OF COMMERCE Technology Administration National Technical Information Service Springfield, VA 22161

DOE/PC/79923-T6

THE EFFECT OF CHEMICAL ADDITIVES ON THE SYNTHESIS OF ETHANOL

DOE/PC/79923--T6

DE91 016536

Technical Progress Report 14 Grant No. DE-FG22-87PC79923

December 16, 1990 - March 15, 1991

Steven S.C. Chuang

Department of Chemical Engineering

University of Akron

Akron, OH 44325 U.S.A.

Date of Submission: May 1991

US/DOE Patent Clearance is not require prior to the publication of this document.

DISCLAIMER

This report was prepared as an account of work sponsored by an agency of the United States Government. Neither the United States Government nor any agency thereof, nor any of their employees, makes any warranty, express or implied, or assumes any legal liability or responsibility for the accuracy, completeness, or usefulness of any information, apparatus, product, or process disclosed, or represents that its use would not infringe privately owned rights. Reference herein to any specific commercial product, process, or service by trade name, trademark, manufacturer, or otherwise does not necessarily constitute or imply its endorsement, recommendation, or favoring by the United States Government or any agency thereof. The views and opinions of authors expressed herein do not necessarily state or reflect those of the United States Government or any agency thereof.

SUMMARY

The objective of this research is to elucidate the role of additives on the methanol synthesis over Rh- and Ni-based catalysts. Chemical additives used for this study will include S, P, Ag, Cu, Mn, and Na which have different electronegativities. The effect of additives on the surface state of the catalysts, heat of adsorption of reactant molecules, reaction intermediates, reaction pathways, reaction kinetics, and product distributions is/will be investigated by a series of experimental studies of NO adsorption, reaction probing, study state rate measurement, and transient kinetic study.

A better understanding of the role of additive on the synthesis reaction may allow us to use chemical additives to manipulate the catalytic properties of Rh- and Ni-based catalysts for producing high yields of ethanol from syngas.

RESULT TO DATE

During the first quarter of 1991, the effect of Cu on the adsorption properties of Rh/SiO_2 catalysts was studied by temperature programmed desorption of hydrogen.

The presence of Cu on Rh/SiO_2 inhibited H₂ chemisorption at 303 K and suppressed CO hydrogenation. TPD study shows that chemisorption of H₂ on Cu-Rh/SiO₂ is an activated process. INTRODUCTION

There have been numerous studies on supported group VIII metals, alloyed with group IB metals such as Cu, Ag and Au [1-5]. The group IB metals which have electronegativities similar to those of group VIII metals, are inactive components of catalysts for the Fischer-Tropsch (F-T) synthesis and alkane hydrogenolysis. These bimetallic catalysts have been employed for investigating geometric requirements of sites for specific reactions such as the F-T and alkane hydrogenolysis reactions [3-5]. Extensive studies have focused on the effects of alloying on the adsorptive and catalytic properties of Cu-Ni, Cu-Ru, and Cu-Fe [1-9]. Little is known about the effect of Cu on the the adsorptive property of Rh catalysts which are known to be active for C_2 oxygenate synthesis [5]. The purpose of this study is to examine adsorptive properties of Cu- Rh/SiO_2 using temperature-programmed desorption of hydrogen.

EXPERIMENTAL

Cu-Rh/SiO₂ containing 3 wt% Rh was prepared by coimpregnation of silica (Strem Chemicals, surface area: 350 m^2/g) using Cu and Rh nitrate solution. The molar ratios of Cu to Rh were 0, 0.25, and 1. After impregnation, the sample was dried overnight in air at 303 K, then reduced in flowing hydrogen at 673 K for 16 hours. The crystallite size of the resulting Cu and Rh metals was determined to be less than 30 ^oA by an X-ray diffraction (XRD) line-broadening technique. Details of temperature programmed desorption techniques and reaction studies have been reported elsewhere [10,11]. Following exposure of the catalyst to H₂, TPD experiments were carried out in an Altamira (AMI-1) TPD unit in flowing Ar from 303 K to 673 K at 20 K/min, and then maintained at 673 K for 15 min.

RESULTS AND DISCUSSION

Two types of spectra for hydrogen desorption were obtained. One following exposure of the catalysts to hydrogen during cooling of the reduced catalysts from 673 to 303 K is designated to TPD spectra (673-303); the other following exposure to hydrogen at 303 K is shown in TPD spectra (303). Fig. 1 shows various TPD spectra of hydrogen for Rh/SiO_2 . Hydrogen desorbes from Rh/SiO_2 as a broad peak at 355 K followed by a wide shoulder ranging from 373 to 493 K. No distinct differences between TPD spectra (673-303) and (303) were observed except for a slightly smaller intensity for the spectra (303). All the repeated runs exhibited similar TPD spectra.

Figs. 2 and 3 show TPD spectra of H_2 for Cu-Rh/SiO₂ (Cu:Rh = 0.25:1) and Cu-Rh/SiO₂ (Cu:Rh = 1:1). TPD spectra (673-303) for the Cu-Rh/SiO₂ (0.25:1) consist of two low temperature peaks at 340 and 380 K and a high temperature peak at 668 while TPD spectra (303) show two low-temperature peaks with a slightly lower intensity relative to spectra (673-303).

TPD spectra (673-303) for Cu-Rh/SiO₂ (Cu:Rh=1:1) consist of a peak at 358 K with a higher temperature shoulder and a high-temperature peak at 653 K; the spectra (303) include two small bands at 343 and 417 K. The area under the TPD profile is equivalent to the total amount of hydrogen adsorbed before desorption. The area under the profile of spectra (673-303) is larger than that of spectra (303), indicating that the amount of hydrogen adsorbed in cooling from 673 K to 303 K is significantly greater than the quantity adsorbed at 303 K. The results suggest that hydrogen adsorption on Cu-Rh/SiO₂ (Cu:Rh=1:1) is highly activated.

Comparison of TPD spectra for Rh/SiO_2 and $Cu-Rh/SiO_2$ shows that the presence of Cu on the Rh/SiO_2 produced an additional peak in 653-668 K. This high temperature peak is probably due to hydrogen desorbed from spillover sites. Cu has been found to promote spillover of hydrogen from Ru to Cu

 $\mathbf{2}$

[3]. These spillover sites on Cu-Rh/SiO₂ (0.25:1) were eliminated by by repeating the TPD runs following by H₂ reduction at 676 K as indicated by the disappearance of the high temperature peak as shown in Fig. 2 and 3. The spectra of repeated runs appear to resemble to those of Rh/SiO₂.

Recent studies [10] have shown that the presence of Cu on Rh/SiO_2 resulted in a marked reduction in the CO hydrogenation activity of the catalysts and only slight difference in C_2 oxygenate selectivity. The decrease in CO hydrogenation activity brought about by Cu may relate to the activated chemisorption of H_2 on Cu- Rh/SiO_2 .

ACKNOWLEDGEMENTS

S.C. Chuang is grateful for the ORAU faculty fellowship from the U.S. Department of Energy.

REFERENCES

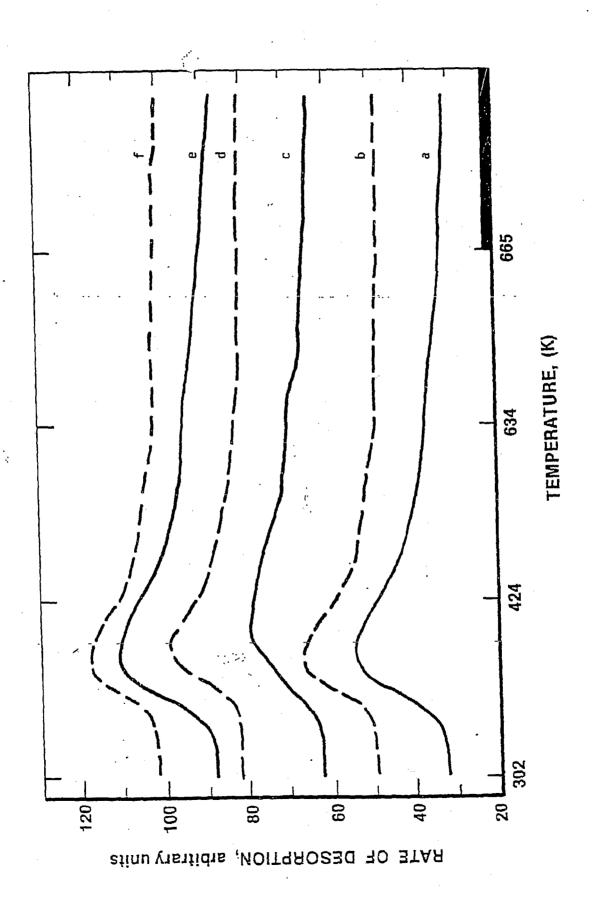
- 1. V. Ponec: Adv. Catal., 32, 149 (1983).
- 2. W. A. A. van Barneveld, V. Ponec: J. Catal., 89, 542 (1984).
- 3. C. H. F. Peden, D. W. Goodman: Ind. Eng. Chem. Fundam., 25, 58 (1986).
- 4. J. H. Sinfelt: Bimetallic Catalysts: Discoveries, Concepts, and Applications, Wiley, New York, 1983.
- 5. S. S. C. Chuang, S. I. Pien, R. Narayanan: Appl. Catal., 57, 241 (1990).
- 6. A. J. Rouco, G. L. Haller: J. Catal., 72, 246 (1981).
- 7. A. J. Rouco, G. L. Haller, J. A. Oliver, C. Kemball: J. Catal., 84, 279 (1983).
- 8. S. Y. Lai, J. C. Vickerman: J. Catal., 90, 237 (1984).
- 9. E. Isreal, D. J. Dwyer, E. Iglesia: Appl. Catal., 12, 201 (1984).
- 10. K. Ghosal: M. S. Thesis, Univ. of Akron, Ohio, 1990.

3

LIST OF FIGURES

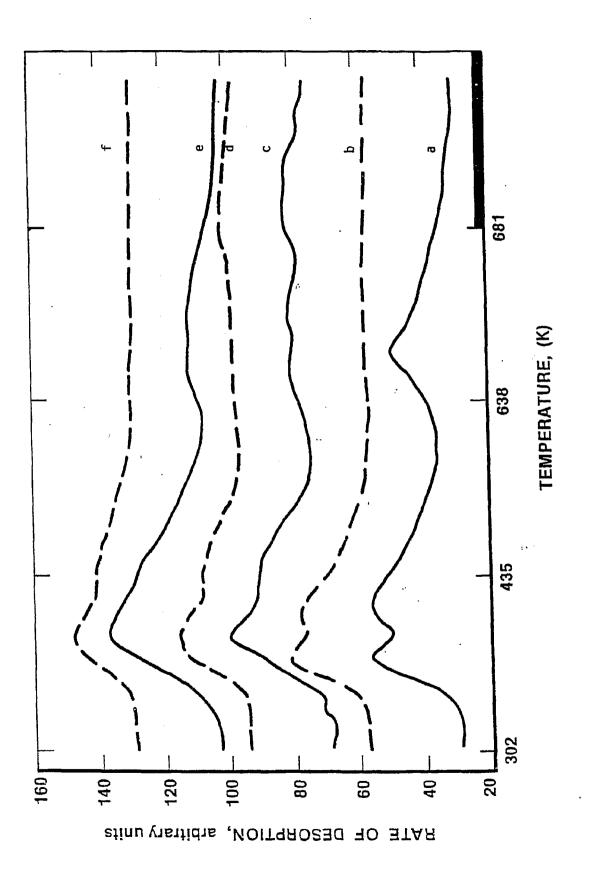
- Hydrogen TPD spectra for 3 wt% Rh/SiO₂.

 a, c, and e following exposure of the catalysts to hydrogen during cooling of the reduced catalysts from 673 to 303 K ; b, d, and f following exposure to hydrogen at 303 K.
- 2. Hydrogen TPD spectra for 3 wt% Rh/SiO₂. a, c, and e following exposure of the catalysts to hydrogen during cooling of the reduced catalysts from 673 to 303 K ; b, d, and f following exposure to hydrogen at 303 K.
- 3. Hydrogen TPD spectra for 3 wt% Rh/SiO₂. a and c following exposure of the catalysts to hydrogen during cooling of the reduced catalysts from 673 to 303 K ; b and d following exposure to hydrogen at 303 K.



NO/19,935

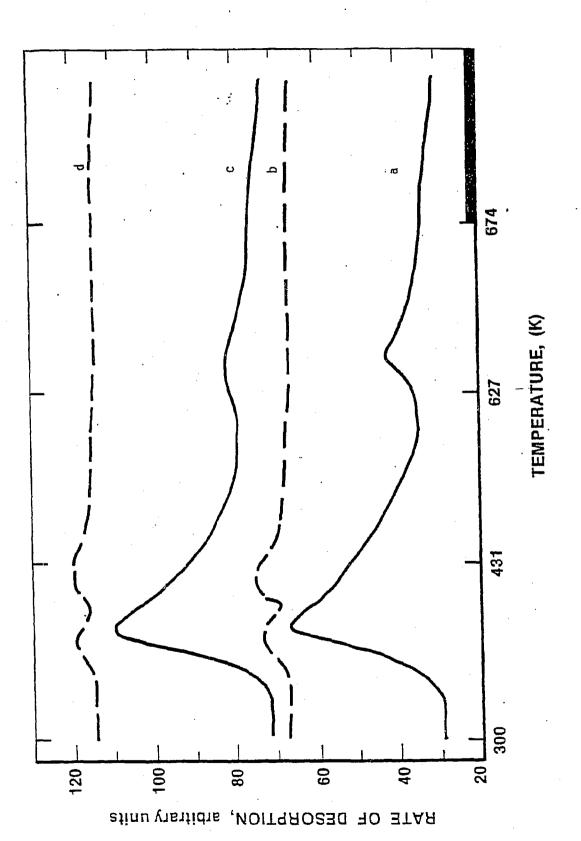
.



NO/19,936

ì

ŧ



NOJ19,937

SATISFACTION GUARANTEED

Please contact us for a replacement within 30 days if the item you receive NTIS strives to provide quality products, reliable service, and fast delivery filling your order. if we have made an error in s defective or

E-mail: info@ntis.gov
Phone: 1-888-584-8332 or (703)605-6050

Reproduced by NTIS

National Technical Information Service Springfield, VA 22161

This report was printed specifically for your order from nearly 3 million titles available in our collection.

For economy and efficiency, NTIS does not maintain stock of its vast collection of technical reports. Rather, most documents are custom reproduced for each order. Documents that are not in electronic format are reproduced from master archival copies and are the best possible reproductions available.

Occasionally, older master materials may reproduce portions of documents that are not fully legible. If you have questions concerning this document or any order you have placed with NTIS, please call our Customer Service Department at (703) 605-6050.

About NTIS

NTIS collects scientific, technical, engineering, and related business information – then organizes, maintains, and disseminates that information in a variety of formats – including electronic download, online access, CD-ROM, magnetic tape, diskette, multimedia, microfiche and paper.

The NTIS collection of nearly 3 million titles includes reports describing research conducted or sponsored by federal agencies and their contractors; statistical and business information; U.S. military publications; multimedia training products; computer software and electronic databases developed by federal agencies; and technical reports prepared by research organizations worldwide.

For more information about NTIS, visit our Web site at <u>http://www.ntis.gov</u>.



Ensuring Permanent, Easy Access to U.S. Government Information Assets



U.S. DEPARTMENT OF COMMERCE Technology Administration National Technical Information Service Springfield, VA 22161 (703) 605-6000